Situation of Storage and Treatment of Accumulated Water including Highly Concentrated Radioactive Materials at Fukushima Daiichi Nuclear Power Station (247th Release)

April 8, 2016 Tokyo Electric Power Company Holdings, Incorporated

1. Introduction

This document is to report the following matters in accordance with the instruction of "Installment of treatment facility and storing facility of water including highly concentrated radioactive materials at Fukushima Daiichi Nuclear Power Station of the Tokyo Electric Power Company (Instruction) "(NISA No. 6, June 8, 2011), dated on June 9, 2011.

<Instruction>

TEPCO should report to NISA the situation of storing and treatment of the contaminated water in the Power Station and the future forecast based upon the current situation has to be reported to NISA as soon as the treatment facility starts its operation. Also, subsequently, continued report has to be submitted to NISA once a week until the treatment of the accumulated water in the Central Radioactive Waste Treatment Facility is completed.

2. Situation of storing and treatment of accumulated water in the building (actual record)

Stored amounts in each unit building (Units 1 to 4 (including condensers and trenches)) and stored and treated amounts, and other related data in the Accumulated Water Storing Facility as of April 7, 2016 are shown in the Attachment -1.

3. Forecast of storing and treatment

(1) Short term forecast

Water transfer is planned so that the levels of the accumulated water in Units 1&2 and Units 3&4 building will be maintained around at the level of OP. 3,000, based on the stored amount in the Accumulated Water Storing Facilities and the operating situation of the radioactive material treatment equipment. Water is transferred to the Process Main Building and/or High Temperature Incinerator Building as Accumulated Water Storing Facilities.

Treatment is implemented considering the state of storage and transfer of Accumulated Water Storing Facilities.

We assume stored amounts in each unit building (Units 1 to 4 (including condenser and trench)), and stored and treated amounts, and other related data in the Accumulated Water Storing Facilities as of April 14, 2016, as shown in Attachment -2.

(2) Middle term forecast

Regarding accumulated water in Unit 1&2 building and Unit 3&4 building, from the viewpoint of reducing the risks of discharging to the ocean and leaking into the groundwater, it is necessary to keep enough capacity for the accumulated water in the building until its level reaches OP. 4,000 and to keep the accumulated water level lower than the groundwater level. On the other hand, based on the view of limiting inflow of underwater to buildings and reducing the amount of emerged accumulated water, we are planning to transfer accumulated water keeping its level in the building around OP. 3,000 considering water tank capacity.

As for accumulated water of the Process Main Building and the High Temperature Incinerator Building, we are planning to treat the accumulated water considering the situation of construction of middle and low level waste water tanks, the operation factor of the radioactive material treatment instruments and duration for maintenance.

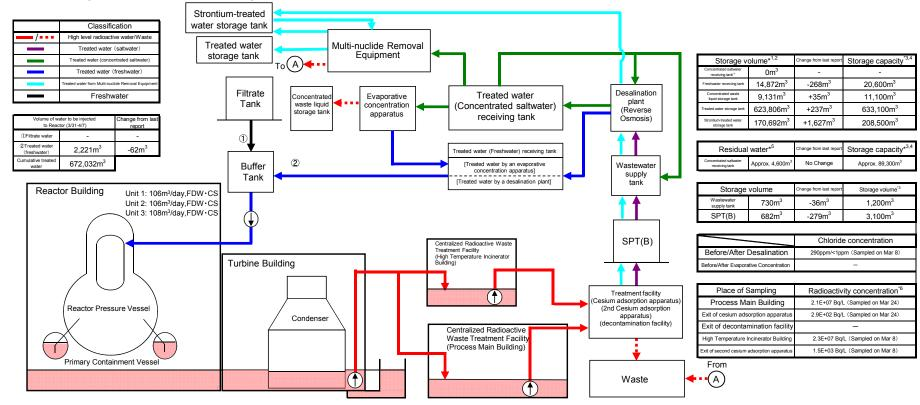
We forecast stored amounts in each unit building (Unit 1 to 4 (including condensers and trenches)), and storing and treatment situations in the Accumulated Water Storing Facilities for the next 3 months, as shown in Attachment -3.

Stored amounts in each building and the water storage equipment are forecasted to be unchanged in case transfer and treatment were implemented as scheduled without rain. However, it would be subject to change depending on the operation factor of the radioactive material treatment instruments and so on.

Also, the water treated at the radioactive material treatment equipment (fresh water and condensed salt water) can be stored in the middle and low level waste water tanks.

END

Storage and treatment of high level radioactive accumulated water (as of April 7, 2016)



t	Water level in T/B *8	Storage Facility	Storage volume	Change from last report	Water level		Cumulative treated volume	Waste produced		Change from last report	Storage capacity
е	T.P.1,144 (O.P.2,601)	Process Main Building	Approx. 17,190m ³	+2,200m ³	T.P.3,500 (O.P. 4,862)	Approx.2,870m ³		Sludge	597m ³	No Change	700m ^{3*3}
е	T.P.1,452 (O.P.2,904)	High Temperature Incinerator Building	Approx. 4,490m ³	+40m ³	T.P.1,466 (O.P. 2,912)	*7	1,483,930m ^{3 *7}	Used vessels	3,102 ^{*9}	+14	6,239
	T.P.1,391 (O.P.2,828)	Total	Approx. 21,680m ³	"1 The figures of the data are treated as a reference, because water levels during water transfer are not s "2 The figures of the drozen unlime the not include those of the following nullenge that how are unrulated							

Approx. 16,700m³ (O.P.2.939) Total Approx. 61,000r

Storage volume

Approx. 11,800r

Approx. 16.200m

Approx. 16.300m

Facility

Unit 1

Unit 2

Unit 3

Unit 4

Main operations that have been conducted during the period from March 31, 2016 (the previous announcement data) to April 7, 2016

Water transfer from the Unit 1 Reactor Building to the Process Main Building was conducted whenever necessary. Water transfer from the Unit 2 T/B to the Process Main Building was conducted whenever necessary.

T.P.1,500

Water transfer from the Unit 3 T/B to the Proess Main Building was conducted whenever necessary.

Change

from last

No Change

No Change

-100m³

No Change

The operation of the Cesium Adsorption Apparatus has been conducted; the availability factor has been 34% (previously assumed: 35%)

Since Mar. 21, the operation of the 2nd Cesium Adsorption Apparatus has been suspended.

On Apr. 3, water transfer from the Unit 1 T/B to the Unit 1 Radioactive Waste Treatment Facility was conducted.

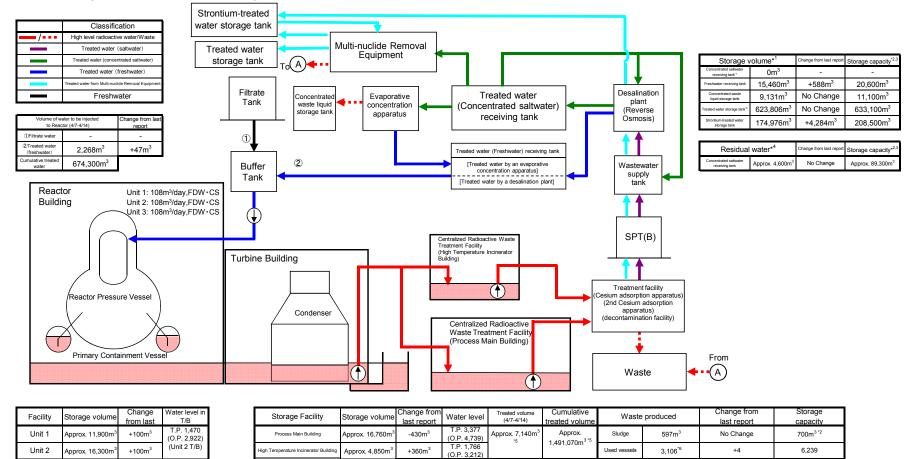
*1 The figures of the data are treated as a reference, because water levels during water transfer are not stable.
*2 The figures of the storage volume do not include those of the following volumes that have accumulated from the bottom of the tanks to the height of so-called "down scale (DS)," where water gauges show 0%:
Firstwater revening tank (approx. 1000m); Concentrated wase layed storage tark, (approx.100m);

Freshwater receiving tark (approx. 100m²). Concentrated water layed storage tark (approx. 100m²).
Treated water storage tark (approx. 100m²). Storage tark (approx. 100m²).
The floyers of the data show the operational limits.
4 The figures of Storage apacity (for on Include those of the volumes that have accumulated from the bottom of the tanks to the height of 50-called 'down scale (DS). Where water gauges show 0%. However, each tank has the capacity that accomcide more than the storage tark (approx. 100m²). Storage capacity (for the height of TS).
5 The figures of 'Residual water' includes the one of the volumes that have accumulated from the bottom of the tanks to the height of TS.
7 To flogare of Article and the includes the one of the volumes that have. The amount of the tarks to the starks of the data shown here are those of Co-137.
7 Total treated amount C estim adsorption apparatus (2.870m²)
2 Total treated amount C Cestum adsorption apparatus (2.870m²)
2 Total treated amount C Cestum adsorption apparatus (2.870m²)
2 Total treated amount C Cestum adsorption apparatus (2.870m²)
2 Total treated amount C Cestum adsorption apparatus (2.870m²)
2 Total treated amount C Cestum adsorption apparatus (2.870m²)
2 Total treated and the Reador Building are the data soft (3.35.230m²)
2 Total treated are the Reador Building are the data soft (3.35.230m²)
2 Total treated are the Reador Building are the data soft (3.35.230m²)
2 Total treated are there is the Reador Building are the data soft and mater includes.
2 Total treated are the residual to the water the data soft and the reador (3.35.230m²)
2 Total treated are the Reador Building are the data soft and mater apparatus (1.48.640m²).
2 To d Cestum adsorption apparatus (1.48.640m²)
2 To d Cestum adsorption apparatus (1.48.640m²).
2 To d Cestum adsorption apparatus (1.90, Others: Storage container (1.972),

2nd Cesium adsorption apparatus (114) Treated column (9), Used vessel (182), Filiters and so forth (65)

Storage and treatment of high level radioactive accumulated water (as of April 14, 2016)

Approx. 21,610m



T.P. 1.393 Tota (O.P. 2.830) (Unit 3 T/B)

*1 The figures of "Storage volume" do not include those of the volumes that have accumulated from the bottom of the

tanks to the height of so-called "down scale (DS)," where water gauges show 0% *2 The figures of the data show the operational limits.

- *3 The figures of "Storage capacity" do not include those of the volumes that have accumulated from the bottom of the tanks to the height of so-called "down scale (DS)," where water gauges show 0%. However, each tank has the capacity that accomodates
- more than the storage volume that accumulates up to the height of "DS." *4 The figure of "Residual water" includes the one of the volumes that have accumulated from the bottom of the tanks to
- the height of so-called "down scale (DS)," where water gauges show 0%. The amount of the residual water of concentrated saltwater s calculated based on that of the water treated through the ALPS and other facilities.
- *5 Total treated amount of Cesium adsorption apparatus and 2nd Cesium adsorption apparatus
- Breakdown of the treated amount: Cesium adsorption apparatus (and 210 cesium adsorption apparatus (2,520m³) 2nd Cesium adsorption apparatus (4620m³) Breakdown of the cumulative treated amount: Cesium adsorption apparatus (337,810m3)

2nd Cesium adsorption apparatus (1,153,260m3)

*6 Breakdown of the used vessels:

2nd Cesium adsorption apparatus (110) Others: Storage container (1,972),

Cesium adsorption apparatus (718)

Treated column (9) Used vessels (182), Filters and so forth (65)

[Main operations that are planned to be conducted during the period from April 7, 2016 to April 14, 2016.]

No Change

No Change

Unit 3

Unit 4

Total

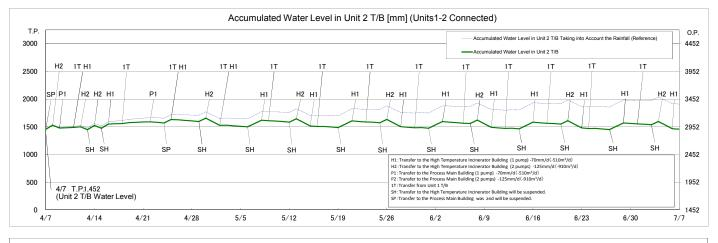
Approx. 16,300m

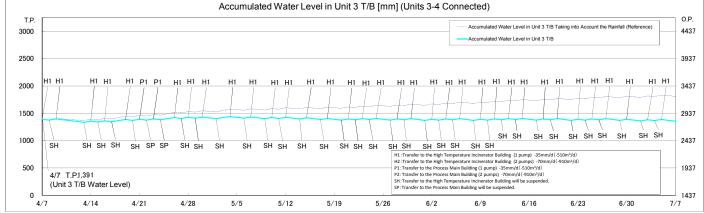
Approx. 16,700m

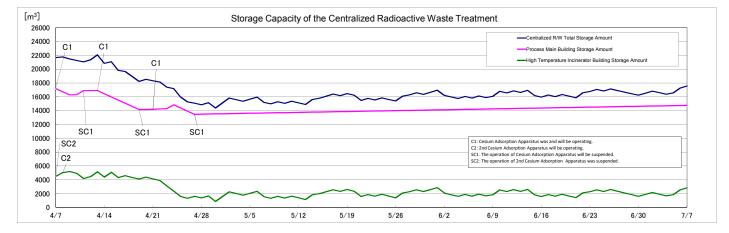
Approx. 61,200m

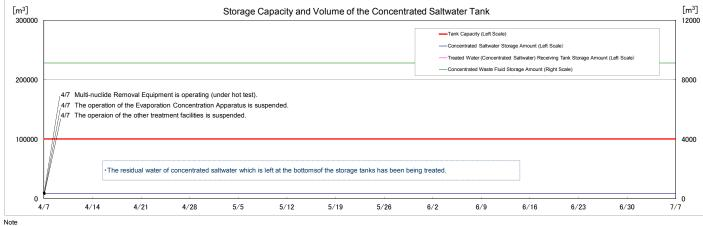
- Water transfer from the Unit 1 Reactor Building to the High Temperature Incinerator Building and the Process Main Buillding will be conducted whenever necessary. Water transfer from the Unit 2 T/B to the High Temperature Incinerator Building and the Process Main Building will be conducted whenever necessary. Water transfer from the Unit 3 T/B to the High Temperature Incinerator Building and the Process Main Building will be conducted whenever necessary
- The operation of the Cesium Adsorption Apparatus is scheduled to be conducted (assumed availability factor 30%). The operation of the 2nd Cesium Adsorption Apparatus is scheduled to resume (assumed availability factor 55%).

Water transfer from the Unit 1 T/B to the Unit 1 Radioactive Waste Treatment Facility is scheduled to be conducted









Note - The amount of water treated through the 2nd Cesium Adsorption Apparatus is estimated to be 780m³/d (Subject to change depending on the factors such as the levels of water accumulated in T/Bs.)

- "Accumulated Water Levels in Unit 2 and 3 T/Bs" are simulated water levels in consideration of the change of the water levels caused by recent rainfall, inflow of groundwater, etc. in the surrounding areas of the Fukushima Daiichi Nuclear Power Station. - "Accumulated Water Levels in Unit 2 and 3 T/Bs" are simulated water levels which are calculated by adding to the accumulated water water amounts which are assumed to increase at the rate of 5mm a day when the surrounding areas of the Fukushima Daiichi Nuclear Power Station have the rainfall equal to the average amount of rain which fell for three months from August to October in 2008 to 2010.