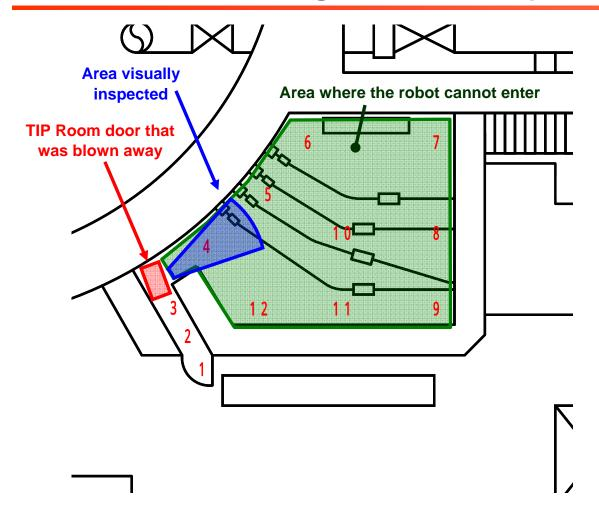
< Reference >
May 24, 2012
Tokyo Electric Power Company

Fukushima Daiichi Nuclear Power Station Unit 3 Reactor Building First Floor TIP Room Environment Investigation Result (May 23, 2012)



Investigation Result (Dose Rate, etc.)



Dose Rates

Measurement Point	Atmosphere Dose Rate [mSv/h]
1	50
2	35
3	35
4	45 *1
5	- *2
6	- *2
7	- *2
8	- *2
9	- *2
10	- *2
11	- *2
12	- *2

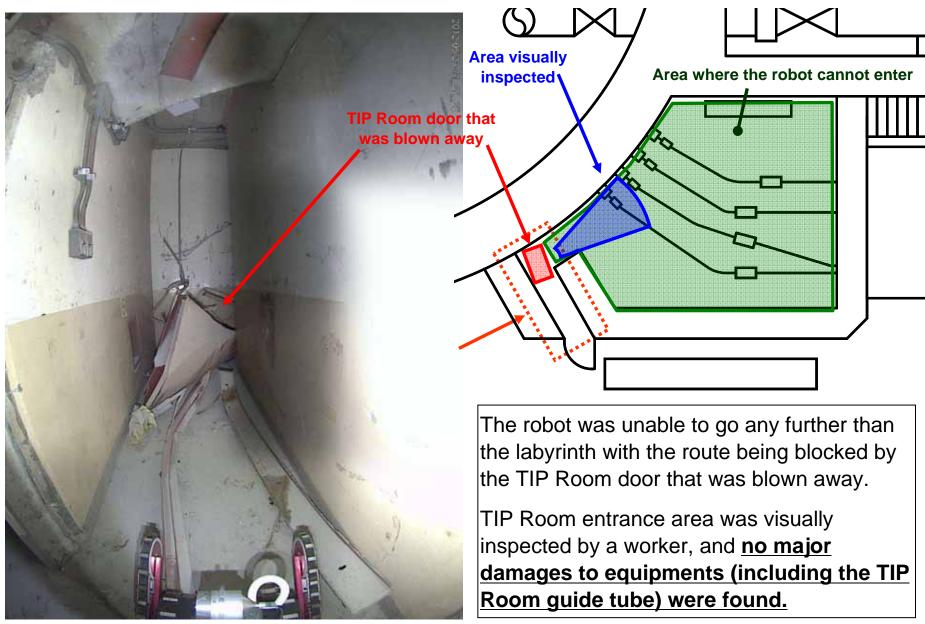
^{*} Measured manually by a hot spot monitor

Temperature/Humidity

Temperature	Humidity
17.1	85.8%

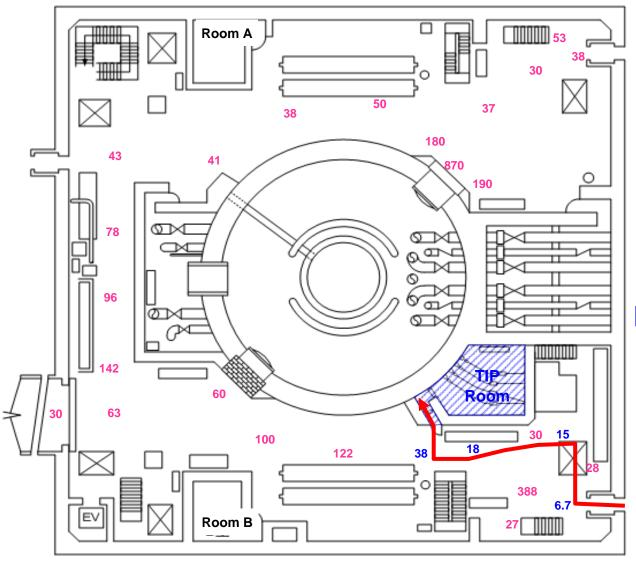
^{*} Measurement not conducted as the access route was blocked by obstacles

Investigation Result (Images and Visual Inspection)



(Reference) Access Route for the Robot

Unit 3 Reactor Building First Floor



[Legend]

The atmosphere dose rate [mSv/h] measured on May 23, 2012

The atmosphere dose rate [mSv/h] measured until the end of December 2011

Access route for the robot

Area to be investigated by the robot