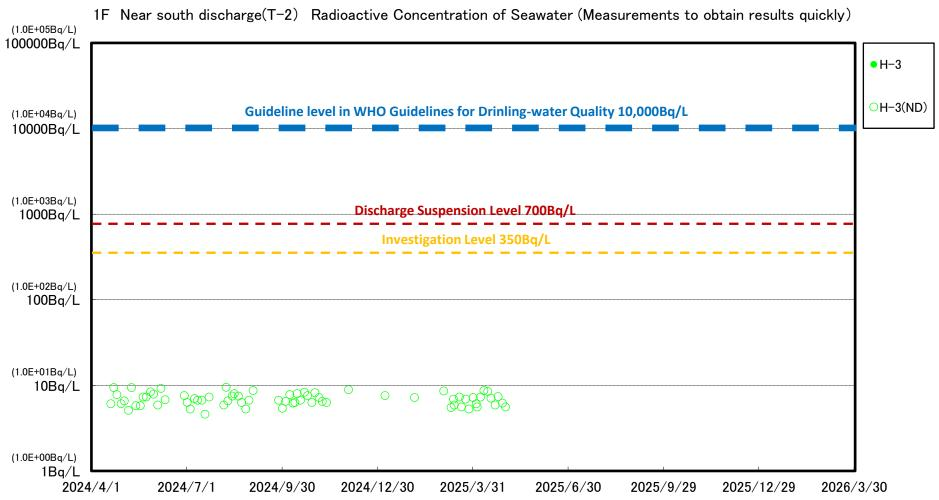
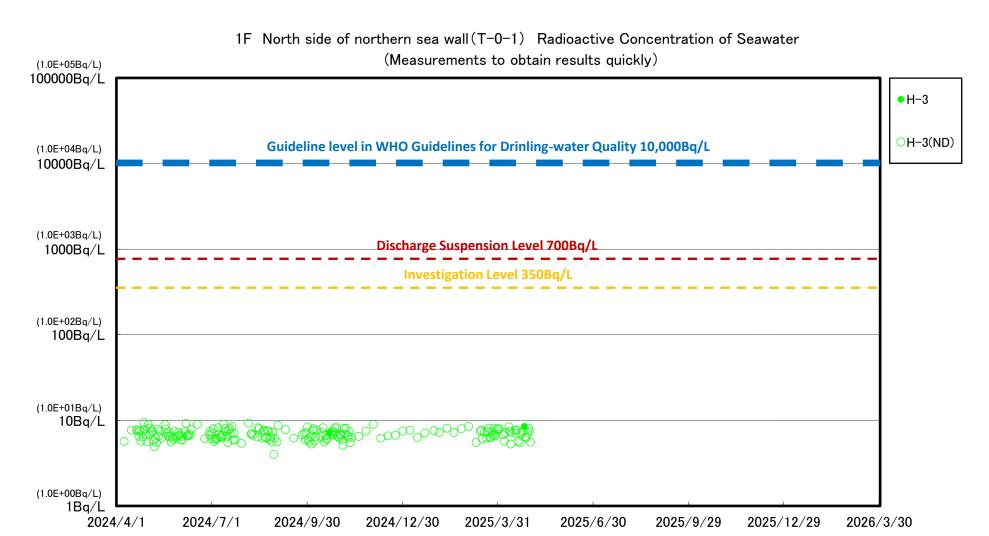


Discharge Suspension Level: Index for determining if discharge needs to be suspended. Investigation Level: Index for determining actions (inspection of facilities and operational procedures, increased monitoring, etc.) to be taken before the Discharge Suspension Level is reached.

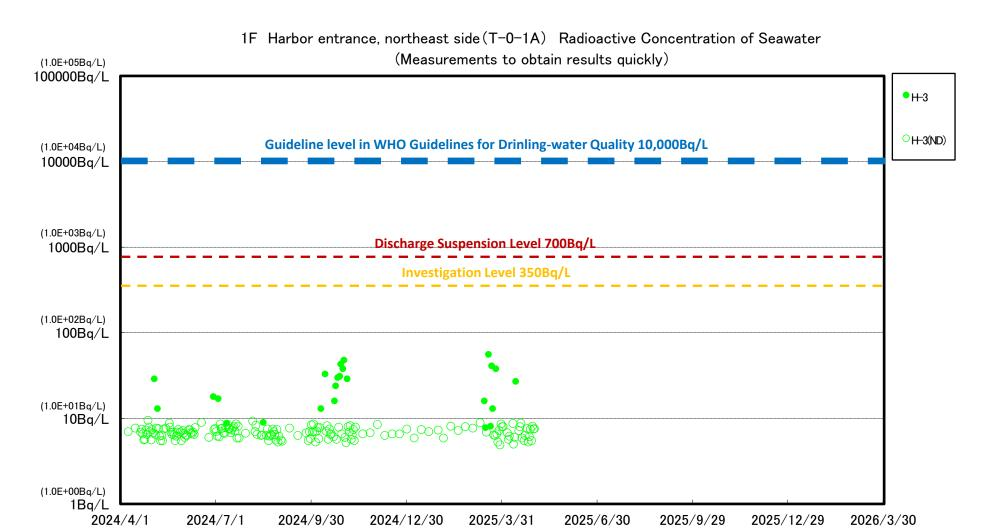
** ND indicates that concentrations were below detection limits. Detection limits vary depending on the measurement environment and the measurement device.



X Guideline level for Tritium(H-3) in WHO Guidelines for Drinking-water Quality is 1.0E+04Bq/L (10,000Bq/L). ★ Guideline level for Tritium(H-3) in WHO Guidelines for Drinking-water Quality is 1.0E+04Bq/L (10,000Bq/L).

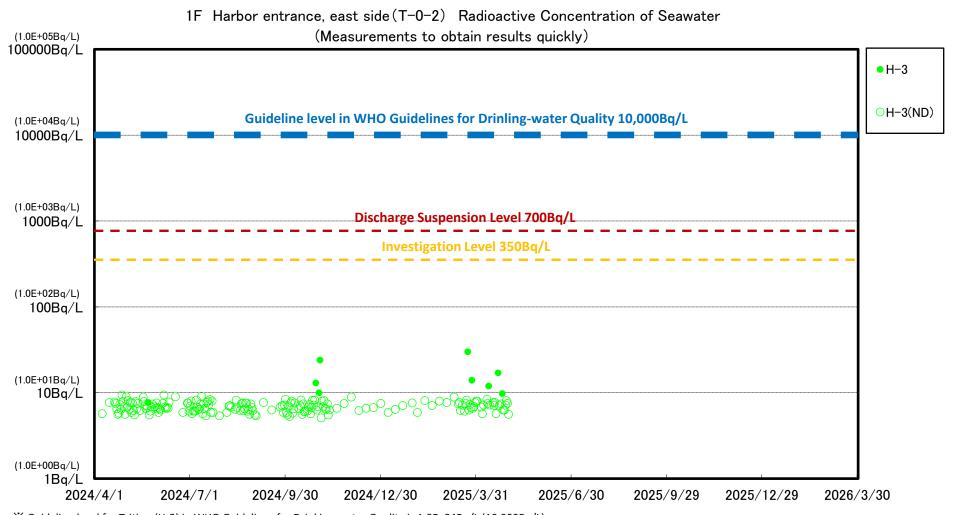


Guideline level for Tritium(H-3) in WHO Guidelines for Drinking-water Quality is 1.0E+04Bq/L (10,000Bq/L).
 Discharge Suspension Level: Index for determining if discharge needs to be suspended.

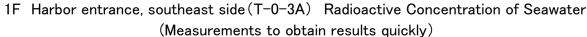


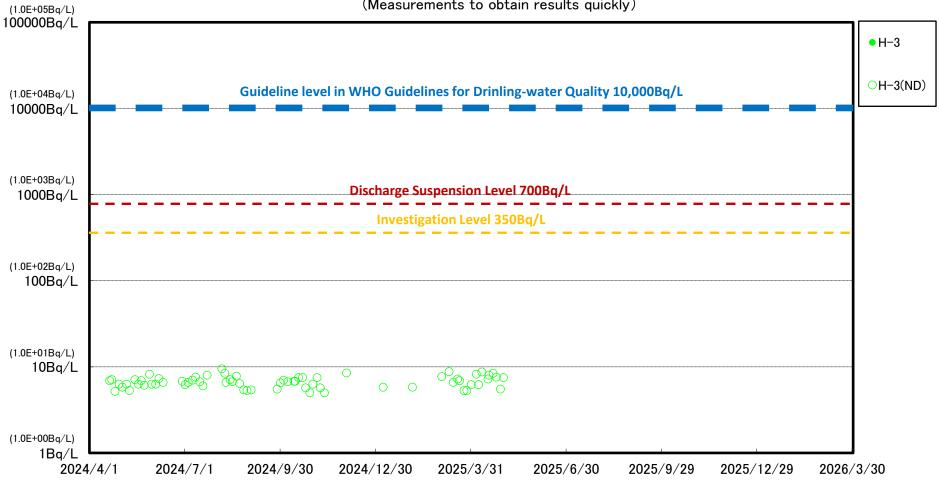
Discharge Suspension Level: Index for determining if discharge needs to be suspended. Investigation Level: Index for determining actions (inspection of facilities and operational procedures, increased monitoring, etc.) to be taken before the Discharge Suspension Level is reached.

** ND indicates that concentrations were below detection limits. Detection limits vary depending on the measurement environment and the measurement device.



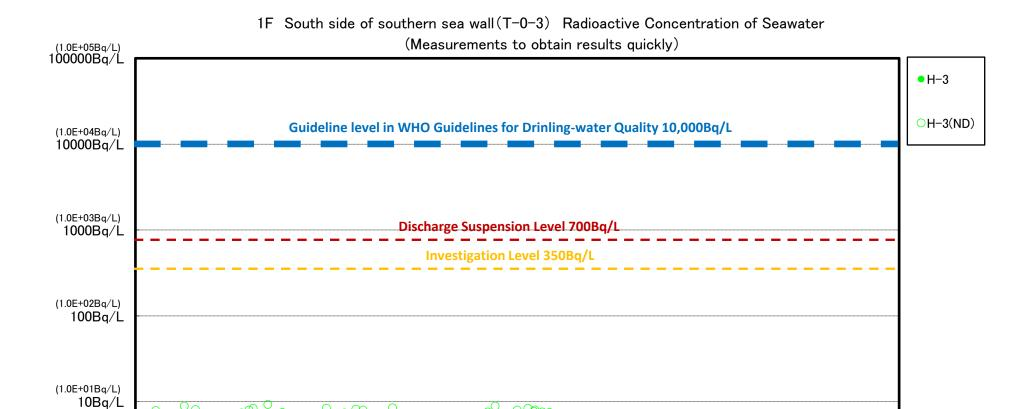
 [\]understand \understand \underst





X Guideline level for Tritium(H-3) in WHO Guidelines for Drinking-water Quality is 1.0E+04Bq/L (10,000Bq/L).

Discharge Suspension Level: Index for determining if discharge needs to be suspended.



2024/12/30

2024/9/30

(1.0E+00Bq/L) 1Ba/L

2024/4/1

2024/7/1

Investigation Level: Index for determining actions (inspection of facilities and operational procedures, increased monitoring, etc.) to be taken before the Discharge Suspension Level is reached.

XX ND indicates that concentrations were below detection limits. Detection limits vary depending on the measurement environment and the measurement device.

2025/6/30

2025/9/29

2025/12/29

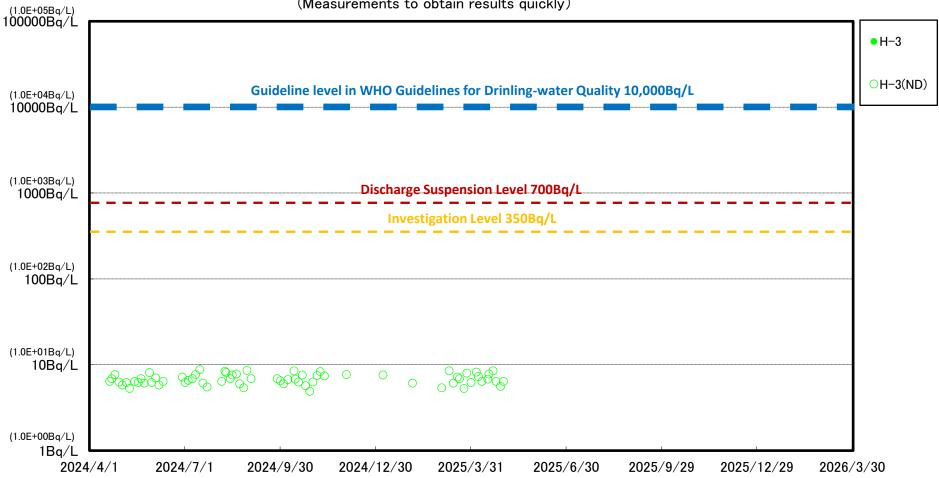
2026/3/30

2025/3/31

[☆] Guideline level for Tritium(H-3) in WHO Guidelines for Drinking-water Quality is 1.0E+04Bq/L (10,000Bq/L).

Discharge Suspension Level: Index for determining if discharge needs to be suspended.

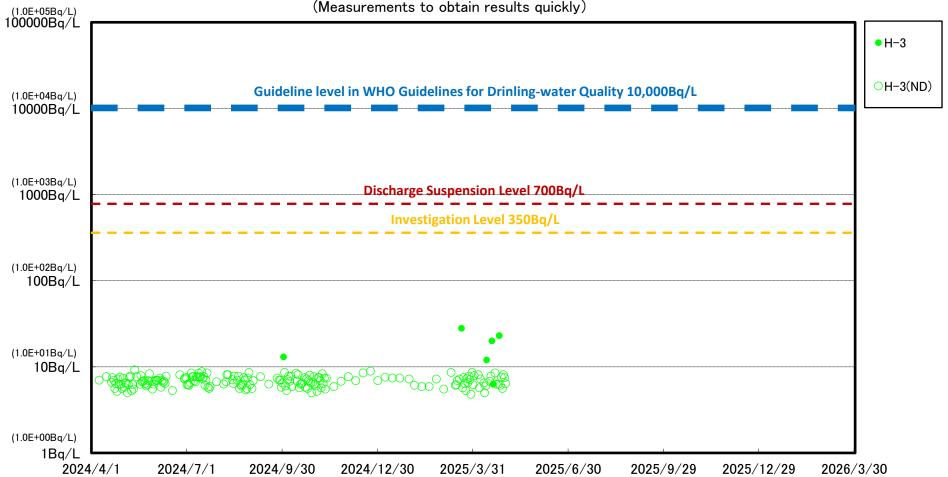
1.5km offshore north of the 1F site (T-A1) Radioactive Concentration of Seawater (Measurements to obtain results quickly)



X Guideline level for Tritium(H-3) in WHO Guidelines for Drinking-water Quality is 1.0E+04Bq/L (10,000Bq/L).

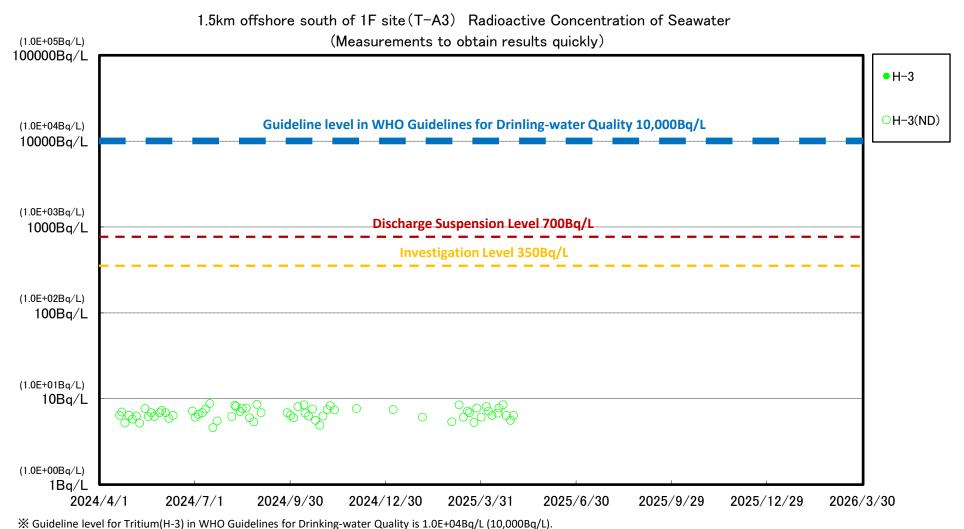
Discharge Suspension Level: Index for determining if discharge needs to be suspended.

1.5km offshore of 1F site (T-A2) Radioactive Concentration of Seawater (Measurements to obtain results quickly)

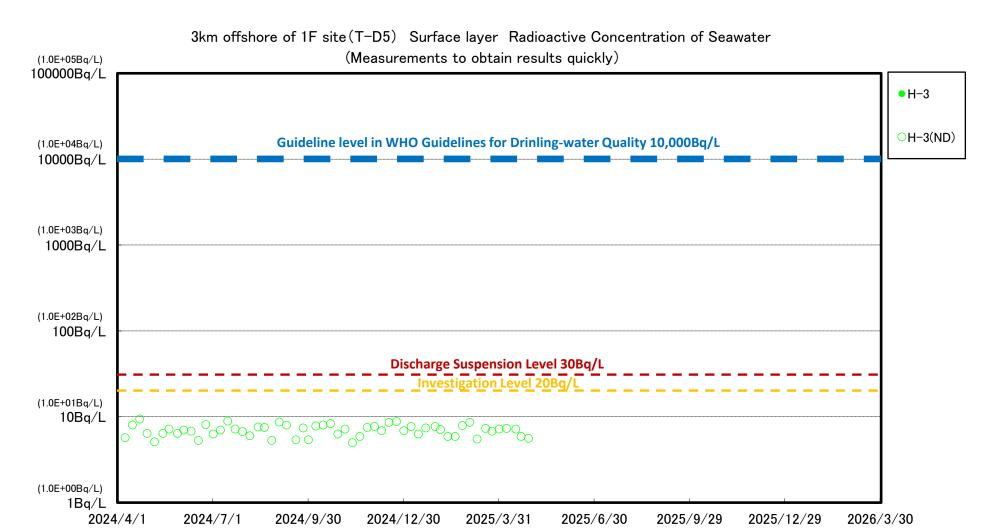


X Guideline level for Tritium(H-3) in WHO Guidelines for Drinking-water Quality is 1.0E+04Bq/L (10,000Bq/L).

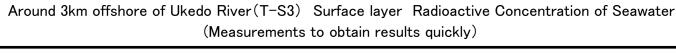
Discharge Suspension Level: Index for determining if discharge needs to be suspended.

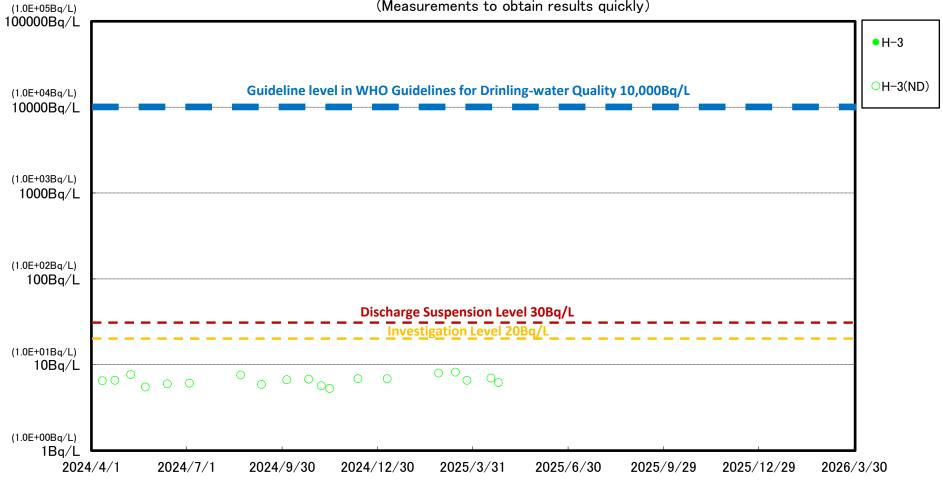


Discharge Suspension Level: Index for determining if discharge needs to be suspended.

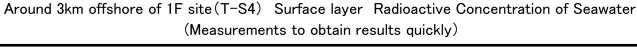


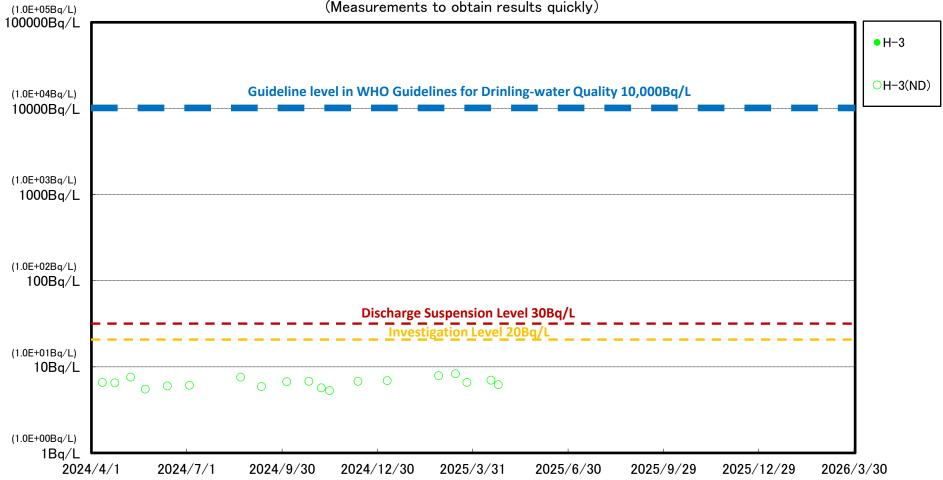
Guideline level for Tritium(H-3) in WHO Guidelines for Drinking-water Quality is 1.0E+04Bq/L (10,000Bq/L). Discharge Suspension Level: Index for determining if discharge needs to be suspended.



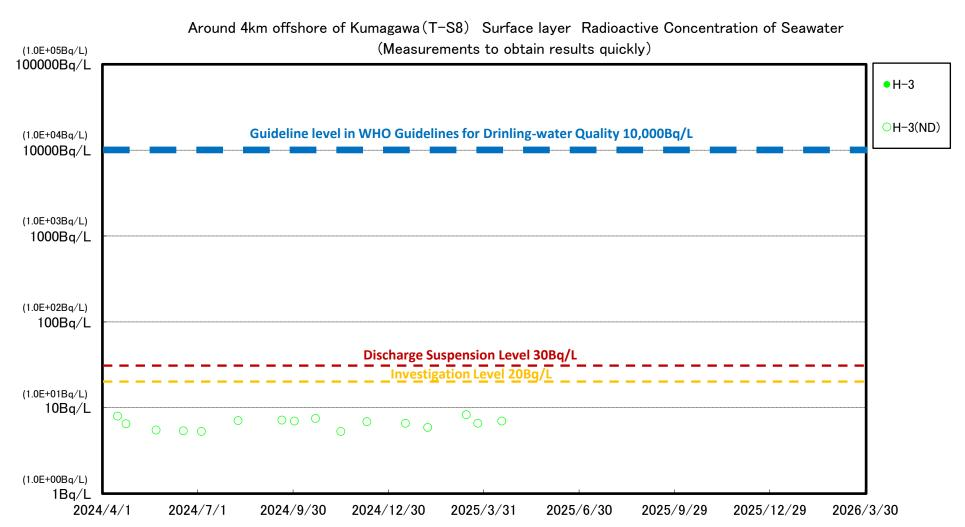


Discharge Suspension Level: Index for determining if discharge needs to be suspended.





Discharge Suspension Level: Index for determining if discharge needs to be suspended.



 $[\]stackrel{.}{\times}$ Guideline level for Tritium(H-3) in WHO Guidelines for Drinking-water Quality is 1.0E+04Bq/L (10,000Bq/L).

Analysis Results of Seawater within 3km

of the power station (Measurements to obtain results quickly)

Summary	Confirmed to not exceed Discharge Suspension Level (700Bq/L)
	nor Investigation Level (350Bq/L) *1

Sampling Location	Date and Time of Sampling	H-3 (Bq/L)
1F Unit 5/6 discharge, north side (T-1)	2025/05/01 06:40	< 5.6E+00
1 F Near south discharge (T-2)	2025/05/01 06:30	< 5.6E+00
1F North side of northern sea wall (T-0-1)	2025/05/01 06:57	< 5.6E+00
1F Harbor entrance, northeast side (T-0-1A)	2025/05/01 07:12	< 7.6E+00
1F Harbor entrance, east side (T-0-2)	2025/05/01 07:21	< 5.6E+00
1F Harbor entrance, southeast side (T-0-3A)	2025/05/01 07:26	< 7.5E+00
1F South side of southern sea wall (T-0-3)	2025/05/01 07:38	< 7.5E+00
1.5km offshore north of the 1F site (T-A1)	2025/05/01 07:06	< 6.4E+00
1.5km offshore of 1F site (T-A2)	2025/05/01 07:17	< 6.4E+00
1.5km offshore south of 1F site (T-A3)	2025/05/01 07:31	< 6.4E+00

- · A "less than" symbol (<) indicates that the analysis result was less than the detection limit.
- $\boldsymbol{\cdot}$ A hyphen "-" indicates that the sampling was not applicable.
- $\boldsymbol{\cdot}$ Sampling may be canceled due to the weather condition, etc..
- · Values are expressed in exponential notation.

For example, "3.1E+01" means "3.1 \times 10¹" and equals 31. Similarly, "3.1E+00" means "3.1 \times 10⁰" and equals 3.1, and "3.1E-01" means "3.1 \times 10⁻¹" and equals 0.31.

*1 Discharge Suspension Level: Index for determining if discharge needs to be suspended.

Investigation Level: Index for determining actions (inspection of facilities and operational procedures,

increased monitoring, etc.) to be taken before the Discharge Suspension Level is reached.

[reference] WHO's drinking water quality guidelines for tritium:1E+04Bq/L (10,000 Bq/L)