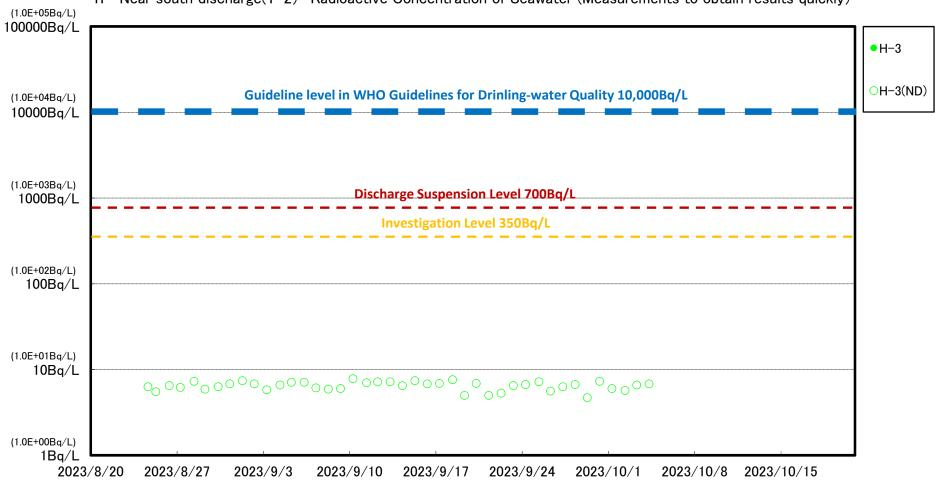


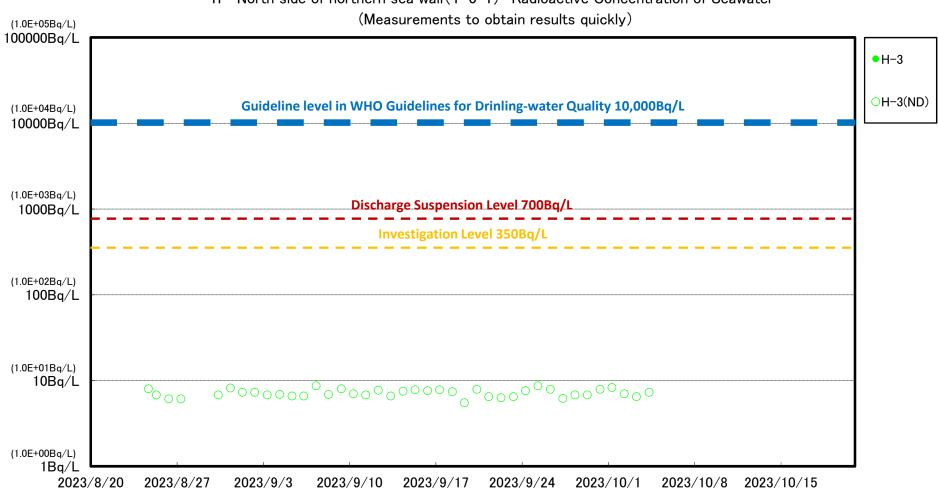
Discharge Suspension Level: Index for determining if discharge needs to be suspended.



1F Near south discharge(T-2) Radioactive Concentration of Seawater (Measurements to obtain results quickly)

% Guideline level for Tritium(H-3) in WHO Guidelines for Drinking-water Quality is 1.0E+04Bq/L (10,000Bq/L).

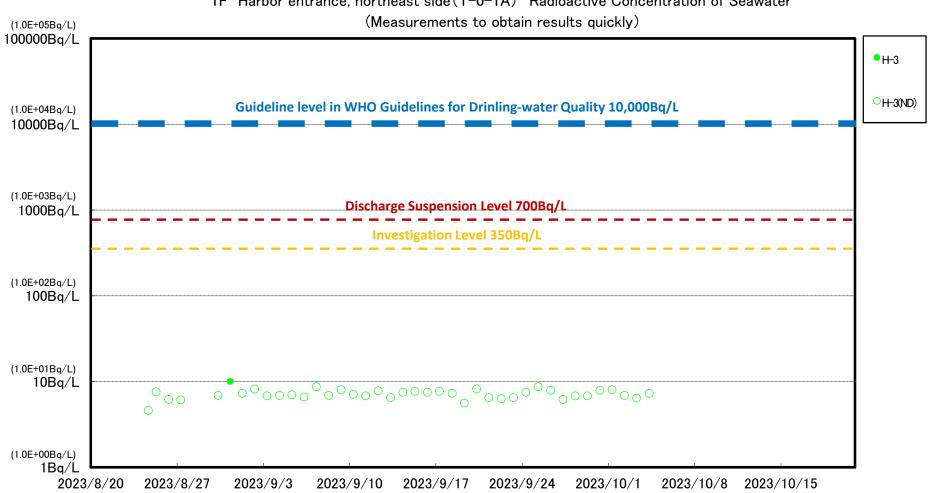
Discharge Suspension Level: Index for determining if discharge needs to be suspended.



1F North side of northern sea wall(T-0-1) Radioactive Concentration of Seawater

% Guideline level for Tritium(H-3) in WHO Guidelines for Drinking-water Quality is 1.0E+04Bq/L (10,000Bq/L).

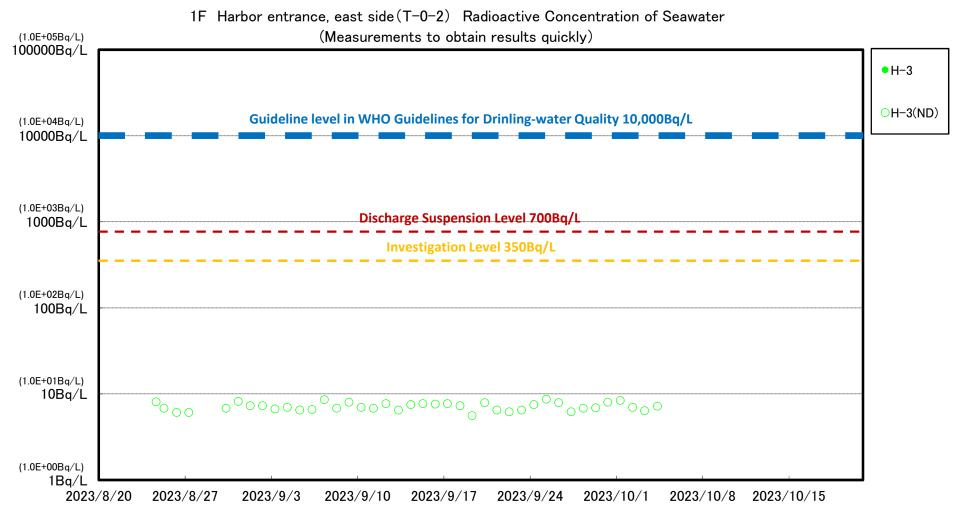
Discharge Suspension Level: Index for determining if discharge needs to be suspended.



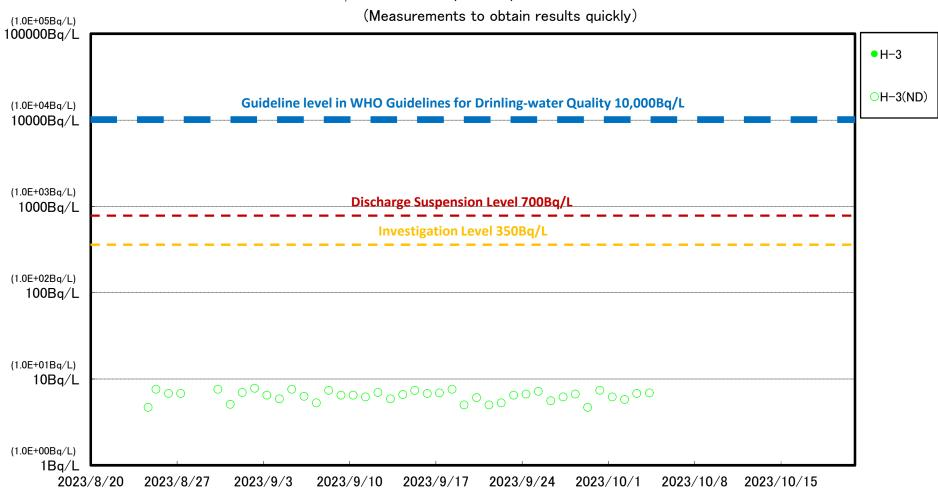
1F Harbor entrance, northeast side (T-0-1A) Radioactive Concentration of Seawater

% Guideline level for Tritium(H-3) in WHO Guidelines for Drinking-water Quality is 1.0E+04Bq/L (10,000Bq/L).

Discharge Suspension Level: Index for determining if discharge needs to be suspended.



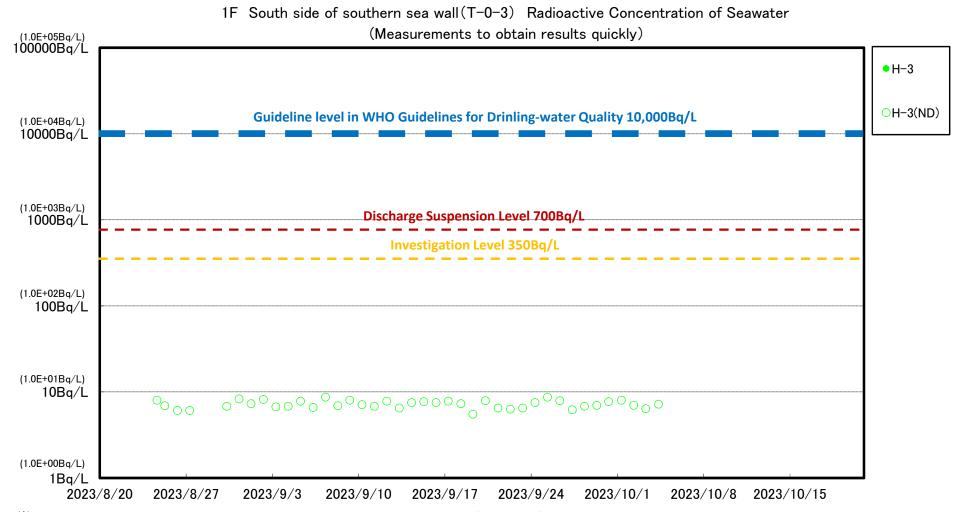
Discharge Suspension Level: Index for determining if discharge needs to be suspended.



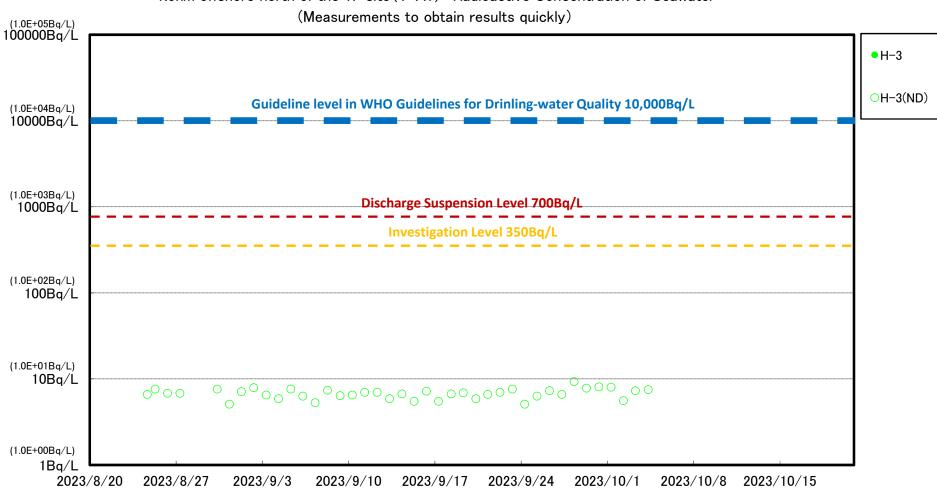
1F Harbor entrance, southeast side (T-0-3A) Radioactive Concentration of Seawater

% Guideline level for Tritium(H-3) in WHO Guidelines for Drinking-water Quality is 1.0E+04Bq/L (10,000Bq/L).

Discharge Suspension Level: Index for determining if discharge needs to be suspended.



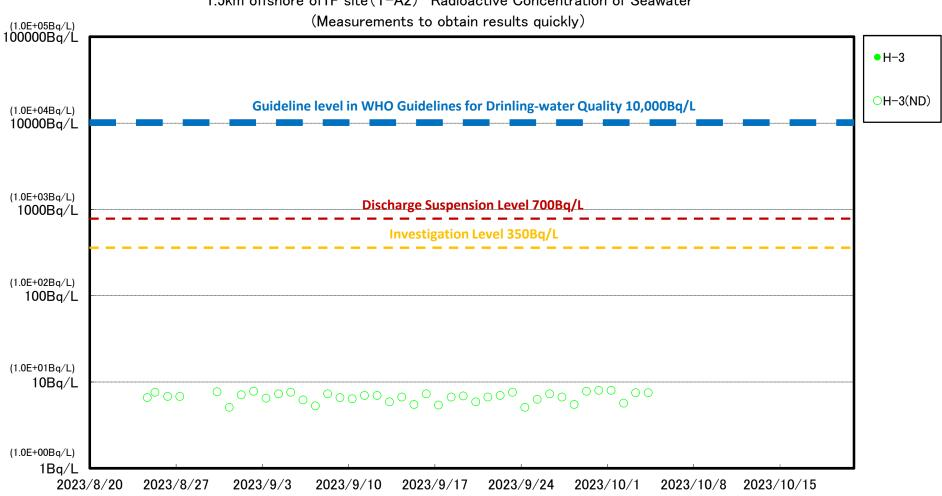
Discharge Suspension Level: Index for determining if discharge needs to be suspended.



1.5km offshore north of the 1F site(T-A1) Radioactive Concentration of Seawater

% Guideline level for Tritium(H-3) in WHO Guidelines for Drinking-water Quality is 1.0E+04Bq/L (10,000Bq/L).

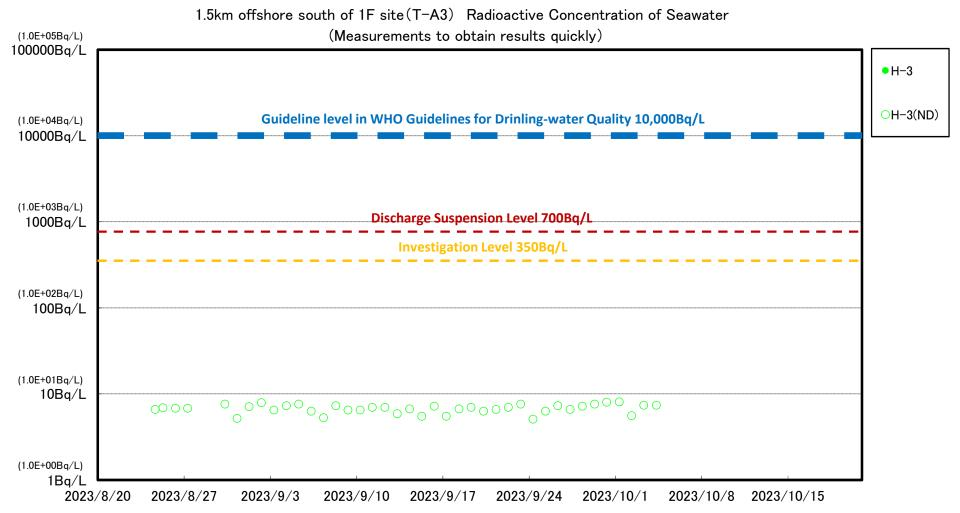
Discharge Suspension Level: Index for determining if discharge needs to be suspended.



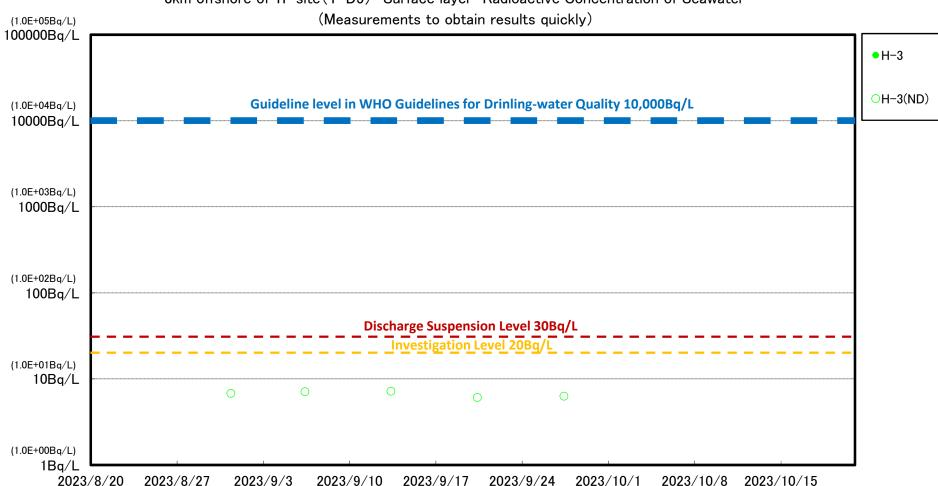
1.5km offshore of1F site(T-A2) Radioactive Concentration of Seawater

% Guideline level for Tritium(H-3) in WHO Guidelines for Drinking-water Quality is 1.0E+04Bq/L (10,000Bq/L).

Discharge Suspension Level: Index for determining if discharge needs to be suspended.

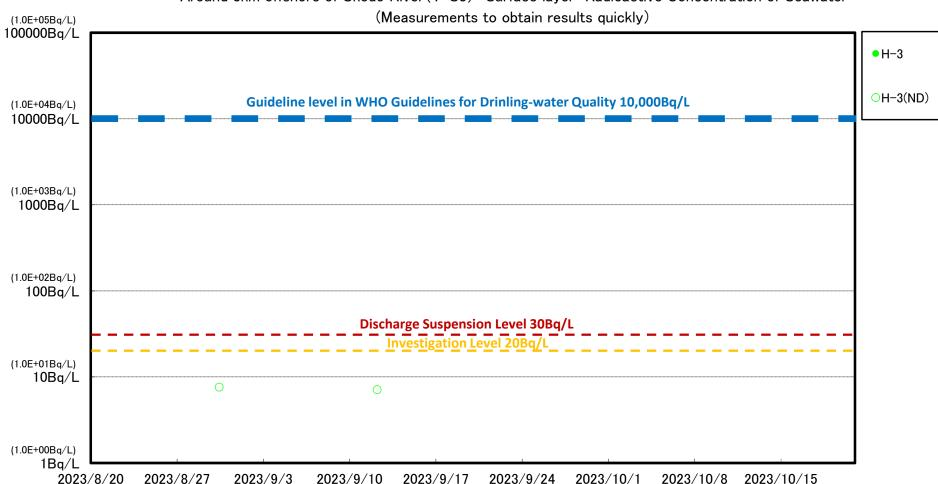


Discharge Suspension Level: Index for determining if discharge needs to be suspended.



3km offshore of 1F site (T-D5) Surface layer Radioactive Concentration of Seawater


Discharge Suspension Level: Index for determining if discharge needs to be suspended.



Around 3km offshore of Ukedo River(T-S3) Surface layer Radioactive Concentration of Seawater

% Guideline level for Tritium(H-3) in WHO Guidelines for Drinking-water Quality is 1.0E+04Bq/L (10,000Bq/L).

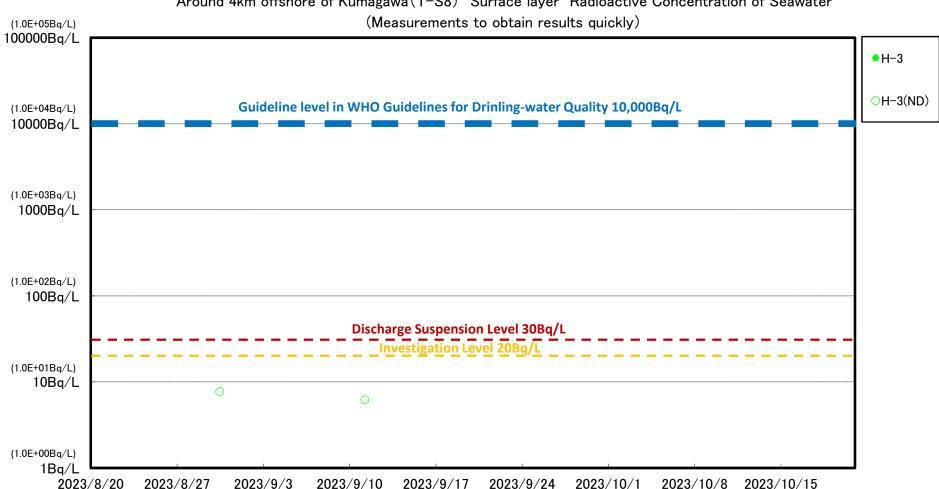
Discharge Suspension Level: Index for determining if discharge needs to be suspended.



Around 3km offshore of 1F site (T-S4) Surface layer Radioactive Concentration of Seawater

※ Guideline level for Tritium(H-3) in WHO Guidelines for Drinking-water Quality is 1.0E+04Bq/L (10,000Bq/L).

Discharge Suspension Level: Index for determining if discharge needs to be suspended.



Around 4km offshore of Kumagawa (T-S8) Surface layer Radioactive Concentration of Seawater

Discharge Suspension Level: Index for determining if discharge needs to be suspended.

October 05, 2023 TEPCO Holdings Fukushima Daiichi D&D Engineering Company

Analysis Results of Seawater within 3km

of the power station (Measurements to obtain results quickly) Confirmed to not exceed Discharge Suspension Level (700Bq/L)

Summary Confirmed to not exceed Discharge Suspension Level (700Bq/L) nor Investigation Level (350Bq/L) *1

| Sampling Location | Date and Time of Sampling | H-3 (Bq/L) |
|---|---------------------------|---------------|
| 1 F Unit 5/6 discharge, north side (T-1) | 2023/10/04 07:15 | < 6.9E+00 |
| 1 F Near south discharge (T-2) | 2023/10/04 06:55 | < 6.8E+00 |
| 1 F North side of northern sea wall (T-0-1) | 2023/10/04 07:07 | < 7.3E+00 |
| 1 F Harbor entrance, northeast side (T-0-1A) | 2023/10/04 07:24 | < 7.3E+00 |
| 1 F Harbor entrance, east side (T-0-2) | 2023/10/04 07:33 | < 7.2E+00 |
| 1 F Harbor entrance, southeast side (T-0-3A) | 2023/10/04 07:39 | < 6.9E+00 |
| 1 F South side of southern sea wall (T-0-3) | 2023/10/04 07:52 | < 7.2E+00 |
| 1.5km offshore north of the 1F site (T-A1) | 2023/10/04 07:16 | < 7.5E+00 |
| 1.5km offshore of 1F site (T-A2) | 2023/10/04 07:29 | < 7.5E+00 |
| 1.5km offshore south of 1F site (T-A3) | 2023/10/04 07:45 | < 7.4E+00 |

 \cdot A "less than" symbol (<) indicates that the analysis result was less than the detection limit.

 \cdot Sampling may be canceled due to the weather condition, etc..

· Values are expressed in exponential notation.

For example, "3.1E+01" means " 3.1×10^{1} " and equals 31. Similarly, "3.1E+00" means " 3.1×10^{0} " and equals 3.1, and "3.1E-01" means " 3.1×10^{-1} " and equals 0.31.

*1 Discharge Suspension Level: Index for determining if discharge needs to be suspended. Investigation Level: Index for determining actions (inspection of facilities and operational procedures, increased monitoring, etc.) to be taken before the Discharge Suspension Level is reached.

[reference] WHO's drinking water quality guidelines for tritium:1E+04Bq/L (10,000 Bq/L)